### Internet Archive (IA) Book Digitization and Quality Assurance Processes

## Robert Miller May 2007 Rev B

Confidential Document for use by Internet Archive (IA), LPs (LP) and Digitization Sponsors (DS)

### **Overview- Technical and Operational details.**

This section details in general, of the technical specs and the operation of how the equipment works.

- 1. Image capture-Color
- 2. Output formats
  - a. Color images in JPEG2000 format in pixels per inch listed below.
  - b. OCR in 2 XML formats: ABBYY and DJVU formats. ABBYY 6.0 is used, with its quality. As new versions and alternative vendors become available, a review will be coordinated between LP and DS before implementation. OCR XML character format is UTF-8.
  - c. XML for metadata from MARC.
  - d. XML for operational metadata collected during scanning.
  - e. Searchable PDF.
  - f. XML structural metadata for monographs include page numbers when apparent on the pages that is checked by the scanner operator.

These formats will be delivered from the Internet Archive servers the Internet via HTTP, FTP, RSYNC, or OAI.

- 3. DPI vs. Size
  - a. Example of DPI vs. size, chosen to optimally image a given size book.

DPI	Height (inch)	Width (inch)
300	14.6	9.7
400	10.9	12.5
500	8.7	6.58
600	7.3	4.9


### Scanning Equipment For Bound and non-bound materials "Scribe"

### Background-

The Internet Archive has tested and evaluated many commercially available scanning devices, but felt that due to the great variety of paper types, binding types and collections to be digitized, an in-house developed Scanning solution would provide the safest and, ultimately, a cost effective way of scanning books. The equipment shown below has been field tested and has successfully scanned millions of pages with virtually no damage caused by the equipment to materials being digitized.

### Non-Destructive Scanning Station -

The Scribe workstation\*- which is comprised of a frame that holds two cameras on a rail, to capture both the verso and recto pages of the book to be digitized, a cradle that the book sits in (the spring supported cradle is 'v' shaped so there is minimal stress put on the book), a glass platen that is raised and lowered by means of a foot pedal to allow for the pages to be turned, two banks of lights that illuminate the book and two small computers to run the cameras and pre-process the images. The captured images are, upon the completion of the book being scanned and the QA process being completed, are uploaded via RSYNC to processing computers located in California.



\* Mechanical/Electrical parameters- 7 amps per Scribe, 800 watts of heat generated per Scribe, standard UK/USA/ voltage, appx 100 sq feet per Scribe of work area, Scribe footprint is 68" long x 37" wide x 79 high; (Dimensions for shipping with out crate- 60" long-rails removed, x 32" wideremove monitor/arm x 79in high; Dimensions for shipping with crate- 68" long x 42" wide x 86" high, 609 pounds)- NOTE check all doors for access- the weight is appx 300 lbs. For a scanning center of 10 Scribes appx 1000 sq feet of space is required.

### Workflow-Image capture

 The Scribe scanner currently captures page images using a pair of digital single-lens-reflex (DSLR) cameras, either a 16.7 mega-pixel <u>Canon 1DS-Mark II</u> or a Canon EO 5D, 12.8 mega-pixel, with a Canon EF 100mm f 2.8 macro lens (http://www.usa.canon.com/app/pdf/lens/EFLensChart.pdf). IA is always evaluating new cameras and if a better solution comes along, after

always evaluating new cameras and if a better solution comes along coordinating with LP and DS.

- 2. The lighting system for illuminating the target books consists of eight (8) 5000 Kelvin, 36 degree, 35 watt museum-grade Solux bulbs, and provides a smooth daylight spectrum with a high color-rendering index.
- 3. Lighting compensation program- To help make the lighting even across images being scanned.
- 4. Reference targets- A color target (ColorChecker 24) and a white card is shot with each book for reference, which can be used for ICC-based color management.
- 5. Image transfer- Page images are downloaded in real time to a scanner management and image processing computer which also run the camera management software that releases the camera shutters.
- 6. Equipment Calibration
  - 1. Cameras are calibrated per Manufacturer's spec. Cameras out of spec or standard performance will be sent back to Manufacturer for repair.
  - 2. Lights used in scanning process are replaced as is necessary. Light comp algorithms are run daily on each unit of scanning equipment.
  - 3. Scribe stations are calibrated and aligned before being used.

### **Overview- Process steps between Library and Internet Archive (IA)**

This document outlines the general flow of information and sequence of steps between the IA and the library. At the end of this document is the QA section that details how the process is checked, maintained and updated to ensure compliance.

### Process steps-

# A. Meta Data- for all new collections that require attribution or at the beginning of a scanning center set up.

- Meta data and set up form- includes Contributing Library, Digitzation Sponsor, Collection Name, Contact details, etc. to be filled out by Library and sent to <u>Jae@archive.org</u>.
- **2.** Meta data set up is then incorporated into IA scanning/loading screens. This is to ensure proper attribution and organization of the materials is being completed.
- **3.** If the Z39.50 set up is not being used to locate Library catalog records, alternate confirmation of how records are to be located must be agreed to by LP and IA. A test pick list of at least 50 records, see below, and should be generated to test that IA can locate the proper MARC records.

Collection	BOOK ID	BIB ID	Title	Author	Vol.	Item Barcode	Call	Item Location	statuer
BANF 4.11.07	historicaldictio00wilebost	2368353	listorical dictionary of Jainisr	ey, Kristi L., 1	:	3.9999E+13	BL1303.W45 2004	BPL1ST	i.
BANF 4.11.07	padaindexreverse00yamabost	1523716	ada index to early Jain canor	mazaki, Morii	i	3.7777E+13	_1310.5 .Y36 199	BPL1ST	i
BANF 4.11.07	studienzumsuyaga00bollbost	560193	Jainas u.d. anderen Weltans	ollee, Willem	E	3.7777E+13	3L1312.3.S886 B6	BPL1ST	i
BANF 4.11.07	thisisreality00potabost	1686912	This is reality	Potanjali		3.7777E+13	.132.Y6 P267 196	BPL1ST	i
BANF 4.11.07	Assemblyoflisten00carrbost	1003270	sembly of listeners : Jains in			3.7777E+13	BL1320 .A87 1991	BPL1ST	i

**4.** Any changes or requests by the Library that would impact the Meta data must be in writing; for example, a new collection, a new funding source or a new sub-collection.

### **B.** Preservation and handling-

 Library preservation personnel will meet with IA to establish and agree on how to handle materials to be scanned, how to deal with obvious rejects, how to flag and tag materials not able to be scanned, agreement on error codes and the like. Deviations from this process will be in writing and where possible all steps are documented with a visual example for reference.

- A review between IA/LP on what materials can/can't be scanned is conducted. Questionable materials may be tested or tried before being put into the scanning plan. All selection of materials will follow these guidelines, See section F.
- Rare materials are defined as materials that would normally not be in circulation or should not be included in the general scanning population.

### C. Retrieval, packing and shipment of Materials by LP-

- 1. Materials, meeting IA specifications, see F, will be delivered to the Internet Archive.
- 2. Materials will be packed on cart and wrapped for transport and shipping, unless otherwise agreed to. Any special procedures will be determined in advance.
- A paper and a digital (excel) copy are to travel with each shipment of materials delivered to Scanning Center. (Not applicable at University of Toronto)

### D. Receipt of shipment by IA prior to scanning

 IA will match the count on the pick list to the materials on the cart. If count matches, books will move to the loading area. If the book count does not match- IA will alert Library.

### E. Inspection of materials to be scanned by IA prior to scanning

 IA, as it loads each item to be scanned, will inspect each item for possible factors that would impact it's ability to be scanned. Rejected materials will be marked in a pre-agreed format and returned with books scanned. These items may be scanned at a later date as new processes become available or a different cost structure is put in place.

#### F. Digitization Criteria to be used by Library and IA- see addendum

- 1. Criteria to be used for determining if the materials may be digitized are listed below and will include, but not necessarily be limited to the following:
  - 1. Any special preservation standards that came on cart from the LP.
  - Materials that have multiple titles/physical volume (eg, 63 vols, 20-40 pamphlets per vol, of "Forestry Pamphlets" without analytics) will be reviewed to ensure all proper meta data is understood.
  - 3. Materials will be screened for size- materials not fitting the requirements shown below will be returned unscanned.

- 4. Size-
  - 9.7 wide by 14.5 high at the max. Books as small as 3 inches x 3 inches may possibly be scanned.
  - less than 3 inches thick are ok, greater than 3 inches will need to be reviewed.
  - Books should on average should be 200 pages or larger.
     If a collection is mostly under 100 pages a review should be undertaken between IA and DS to ensure the quoted price per scanned page can be met.
- 5. Book Style-
  - 1. Side bound Monographs, no single sheets, no top bound books.
  - 2. Rebound books need to be checked for how tight the gutter or binding is, or if the text runs outside the margin (it will show the cradle).
  - 3. When there are more than one title within a bound book; each of these has to be clearly marked with a paper strip; each of these will be counted as a separate book. Deviations from this must be approved between IA/LP.
  - 4. Fold outs are rejected now, but will be included as part of a special production channel.
  - 5. Soft cover books are ok if they are bound.
  - 6. Covers that are almost separated from book and appear too fragile may be rejected unless agreed to in advance by LP.
  - Material condition-Materials should be of similar condition or quality to what would be put into circulation. Materials deemed not robust to go into circulation should be reviewed with Scanning Center Coordinator before scanning.
  - 8. Tight bindings that will not lay open for digitization per IA specification limits will be rejected.
- 6. Paper style-
  - Most paper styles can be scanned, except highly acidic paper that disintegrates to the touch. Note that if a hard-to-scan paper is to be digitized; a review of time to scan versus any 'damage' will be undertaken.
  - 2. All pages should be pre-cut. Unless otherwise instructed, books with uncut pages will not be scanned.
  - 3. Pages should be able to be lifted and turned with normal effort. Sticky pages or the like will not be scanned.

**Comment [MC1]:** Robert will determine Cost for special production channel in June 07

**Comment [MC2]:** Robert will determine Cost for special production channel in June 07

- 4. Pages should not be excessively dusty, have excessive mildew or be moldy.
- Microfilmed reproductions should be reviewed with Scanning Center before being scanned. If the paper/image looks like a film negative (Xerox), these won't be scanned. If the microfilm reproductions have more than one page on each leaf these will be rejected.

### 7. Gutters/Margins-

- Any book where the text is less than a quarter inch off the gutter, on an approximate 75-degree angle will be unscannable.
- Text that runs to the edge of the page or margin can be scanned but the presentation will be poor, as the cradle will show. The LP must approve this.
- 8. Bibliographic data-
  - Multiple books or multi volume set-The usual problem with bibliographic info is that there is only one bib record for a set. The LP will make a decision as to how this should be handled.
  - 2. Books that are out of approved copyright range. These will be set aside, unless otherwise agreed to by LP and IA.
  - 3. A book will be set aside when a Marc record can't be located when a Call ID/Book ID or equivalent is inputted.

Code	Definition
BI	Fragile or no binding (includes items in clam shells or phase boxes)
CAT	Cataloging error
DAM	Damaged
DAT	still in copyright
FO	Foldouts
LG	too large
MAR	margins too tight
MIS	Missing pages
MUL	multiple titles bound together
NA	not available
lan	Outside language parameters
LIST	Picklist error
LINK	unsuccessful link to metadata
NOS	not on shelf – missing/lost
OUT	not on shelf – checked out
PAG	Pagination problems: section(s) bound out of order or upside down
PAP	Brittle paper, tissue paper

9. Rejection codes to be sent back to Library are:

SKW	Skewed text – to point of being unreadable
SM	too small
UNC	Uncut pages (more than 5)
FOR	non-book format
VEL	Vellum
WD	Withdrawn
SPH	requires special handling
DUP	exact duplicate of another on list

### G. IA loading process-

- 1. The book id is loaded into IA Screen to located appropriate MARC record- records not found will be cause for reject of book.
- 2. If IA receives a series that is cataloged under one bib record, without volume numbers, IA will either add the year as a volume number or add the volume number in IA's set up screen. This would be analogous to, in the physical world, where the series are shelved together, a person locating the book(s) from the call number and then scanning the items on the shelf for the volume they want. IA will not in a series, delete any information from the descriptions field or add to the descriptions field on the MARC record.
- 3. QA check is done to ensure book and MARC record match.
- 4. Unique identifier is created and MARC record is attached to that identifier.
- 5. Book is placed in queue for scanning.
- 6. As mentioned above, any books determined not to be scannable are set aside and a rejection form is attached.
- 7. Each book is also given a color-coded flag that shows the Book identifier.
- 8. Any special scanning instructions are included with book.

### H. IA scanning process-

- 1. Materials to be scanned are placed in queue for scanners, typically on book carts.
- 2. The flag inside the material to be scanned is matched to digital file to ensure a proper match.
- 3. Images are scanned into appropriate digital file.
- 4. Images are QA'd following adjustments to ensure proper preservation or presentation.
- 5. Digital file is closed and uploaded to IA processing center.

### I. IA processing

- 1. Uploaded images are processed to create storage files and access files.
- 2. File Formats, are covered in the Technical Spec and Equipment section above.
- 3. Files delivered for download to LP are listed above.
- 4. Detailed list of files
  - a. ID.pdf
  - b. ID\_jp2.zip will not be accessible, this is only for long term preservation
    - i. zipped folder of the book without bookplate and watermark is specific to the sponsor, contributor; e.g. this will vary for each sponsor/library.
    - [ID]\_nnnn.jp2 (where first image index number is the front cover and the last scan # is the back cover)
  - c. ID\_lib\_jp2.zip
    - i. zipped folder of the book with bookplate and watermark
    - ii. [ID]\_lib\_nnnn.jp2 (where image index the first number is front cover and the last scan # is the back cover)
  - d. ID\_marc.xml
  - e. ID\_meta.mrc
  - f. ID\_meta.xml
  - g. ID\_metasource.xml
  - h.  $\ensuremath{\mathsf{ID}_\mathsf{raw}_jp2.zip}$  , unprocessed storage format, no watermark/book plate
  - i. Scandata.zip
- 5. Metadata\_will reside in meta.xml file, and will include the following required fields for the library:
  - a. Identifier
  - ARK (begins ark:/13960/\*) ; this is an experimental field for California Digital Library
  - c. Collection-Library (from pick list); this applies only for UC Libraries
  - d. Identifier-bib (unique identifier -- local catalog number; from pick list), this only applies to UC libraries
  - e. Contributor
  - f. Title
  - g. Volume
  - h. Creator (if in MARC record)
  - i. Publisher (if in MARC record)
  - j. Collection (possibly multiple collection fields)
  - k. Operator
  - I. Scanner
  - m. Scandate

n. Identifier-access (URL for accessing this book)

### 6. Processing Background-

The digitized image is captured initially as a camera raw file (CR2). This is run through a JPG 2000 compression to generate a raw JPG 2000 for storage. The raw JPG 2000 is then turned into a processed master which is used to generate the access formats.

- Storage format- raw JPG 2000 is a compressed, lossy, uncropped, non-rotated, non-deskewed, non-light comp'd JPG 2000 file; which is the storage file. Image sizes vary depending on the complexity of the page, but are typically in the 900 KB range, yielding an approximate compression ratio of 15:1 relative to the camera raw image (CR2 is appx 15MB/image.)
- Processed master- lossy, cropped, rotated, de-skewed, light comp'd JPG 2000. Image sizes may vary depending on complexity of the page, but are typically in the 800 KB range, yielding an approximate compression ratio of 15:1 relative to the camera raw image (CR2 is appx 15MB/image).
- iii. Access format- the processed JPG 2000 masters are compressed in a JPG 2000 format which feeds into the OCR and book generation tools. Image sizes may vary depending on the complexity of the page, but are typically in the 760 KB range, yielding an approximate compression ratio of 20:1; relative to the camera raw image (CR2 is appx 15MB/image). PDF and DjVu; both of which are OCR'd.
- Quality settings will vary based on vendor tools used. For example a quality setting of 50 on a scale of 1-100 was used for the Luratech. This setting was determined based on user surveys.

# K. Turnaround for processing by IA- typically 72 hours from arrival to return of book cart.

- 1. The goal is to derive and upload a book within 24 hours after scanning.
- 2. An internal IA QA step is performed inside the scanning center. Criteria for QA are outlined below in the Quality Section.
- 3. If the scanning lot is rejected, then the process outlined in the Quality Section K is undertaken-
- 4. A scanned item is then published online within 48 hours after scanning.

- 5. Materials scanned are then 'curated' by IA and are available for downloading after that by the LP.
- 6. Approved Materials having been scanned are then ready to be checked out and returned to the LP.

### L. IA Scanning Center Check-Out Process

- 1. Scanning coordinator packs book into shipping cart/container per guidelines established between LP and IA.
- 2. Creates and attaches the report communicating books rejected for scanning and identify failure.
- **3.** Books transferred to LP.

### **QA Plan-**

Overview- There are four major phases to the QA process:

- Before the materials are uploaded-At the book loading and scanning station; the scanners looks for; amongst other things, missing pages, crop/deskew problems, page marking (title page, front/back cover, tissue paper, first page of table of contents and notes any defects in the book (i.e. Missing/torn pages).
- After the images are uploaded, derived and available via an URL- a statistical sampling and QA is conducted within the Scanning Center. Per ANSI z1.4 1993 Table 1, General Level 2. Details; see below.
- Before the curation and bill is generated. An internal random audit is conducted outside the scanning center before the final curation approval and bill is generated.
- 4) After the materials are received by the LP and the DS. Errors brought to IA's attention will be dealt with in a timely (appx monthly) basis. A decision will be made by IA as to whether it is best to rescan the material or fix it post-derive. Rescanning is to be avoided as it requires generating a new URL and is usually the most expensive solution. The timeframe for the library to identify errors that will be fixed by the IA at no-charge shall be detailed in the digitization plan.

### Scanning Center QA: IA uses ANSI z1.4 1993 Table 1, General Level 2 http://www.proqc.com/dl/aql.pdf

Each day the scanning center will review a set of books from the previous days scanning. The number of books to QA depends on the total number of books in the set.

Books in set	9-15	16-25	26-50	51-90	91-150	151-280
number to QA	3	5	8	13	20	32

The scanning center coordinator is responsible for choosing a representative set to reflect a mix of scanners/scribes and conforming to the statistical chart.

### A. QA Process steps

Books are inspected for the criteria below (see Freeze codes B1-B 3); on-line, using the relevant files for each coded; found in the digital book record including pdfs to look for errors or defects. Errors or defects, if found, are noted and added to the IA meta manager form. An automatic scoring is then performed and a "pass/fail" grade is assigned to the lot.

bin	min	men	level	sample	major_accept	major_reject	minor_accept	minor_reject
1	9	15	2	3	0	1	0	1
2	16	25	2	5	0	1	0	1
3	26	80	2	8	0	1	1	2
4	51	90	2	13	1	2	1	2
5	91	150	2	20	1	2	2	3
6	151	260	2	32	2	3	2	3
7	261	1.000.000	2	99	7	10	7	10

Explanation- If 125 books were scanned in a period to be inspected, bin 5 would be selected. According to the truth table above, if there were 1 Major error or less and 2 Minor errors or less, the lot is passed. If there are 2 or more major defects or 3 or more Minor rejects, the lot fails. See below for what happens after this. The major/minor detail is show below in B5. Note: for major defect found during QA, they will be repaired on that book even if the lot passes.

- If the lot passes, the Scanning Center will approve all books (Curate).
- If a "fail' is generated, the Scanning Center Coordinator will review the errors/defects to ascertain if the errors were generated from outside the Scanning Center (for example a missing access file error would be sent to engineering for review) or from within the Scanning Center (for example a missing page).
  - If the error was generated from within the Scanning Center the Coordinator would follow a pre-determined set of process steps ultimately culminating in a recommendation to deviate or approve the lot or a portion of the lot with appropriate corrective actions identified. At this stage the Book's Director or the Headquarters QA staff person is involved and must approve a deviation. A corrective action report will be generated for rejected lots. This will be reviewed with management for longer-term solutions or corrective action. This is done daily.

### B. Codes used and shown on the QA report are:

**B1. FREEZE CODES, part I.** (100-113, and 130-138 will ultimately be rescanned and the original URL made dark (not publicly available), a new URL generated and this will be communicated to the Library by IA via email) Books in general that can't be corrected post-derive, will have to be rescanned. If it eventually turns out that IA can't rescan or fix a book, it will not be billed.

Formats 101 Test book
102 <u>DjVu</u> is missing or corrupt
103 PDF is missing or corrupt
104 Flip book is missing or corrupt

Resolution of errors found here- Material is rederived, if that doesn't correct the problem, the material is rescanned.

Uploading or piping problems 110 Truncated file(s)
111 Book deleted from scribe before upload completed
112 Missing files(s)
113 Cr2.tar file is malformed

Resolution of errors found here- Material is rescanned.

- Metadata – 120 Book is not in public domain 121 Date is 1923 or later 122 Date is unclear 123 Date is 1923 or later-

Resolution of errors found here- If material is in copyright, item is removed from Search engine. If material is in question, Library is consulted and appropriate action is taken.

Images 130 Cropped text
131 Blurred page(s)
132 Missing page(s), goal is zero pages missing per book. IA will note if pages are missing in the books to be scanned.
133 Front cover missing

134 Back cover missing

135 Book was scanned twice; identified copy is darkened and removed from search engine.

136 Text is washed out or overly dark (bad light-comp)

137 Evidence of scanner (fingers/shadows/etc) visible on page

138 Glass not centered in gutter; text is distorted or cropped

Resolution of errors found here- For items 130-134, material is rescanned. For items 136-138 a review is made by IA to deviate, accept or rescan.

### B2. FREEZE CODES, part II.

Use these codes for books that have fixable problems, but are not yet in billable condition.

140 Book and metadata do not match

141 n/a

142 Tissue pages marked incorrectly

143 Anomaly in image format is under investigation

144 Left/right pages are reversed

Resolution of errors found here- For items 140 and 142, post derive correction is attempted. For item 144, if post derive correction won't work, material is rescanned.

### **B3.** INFORMATIONAL CODES

150 Bibliographic data missing:

151 De-commissioned

152 Copyright evidence reported incorrectly. Info corrected in QA.

153 Bibliographic record from library is truncated

154 Possible error in bibliographic record from library

155 Foreign language character encoding is incorrect

156 Incorrect of missing collection-library or bib-id

160 Light/dark pages (intermittent)

161 Light/dark pages (throughout),

162 Pages skewed

163 Color cards show in access formats

164 White cards show in access formats

165 Both white cards and color cards show in access formats

166 Image of cradle is visible at front or back

167 Different crop-box sizes in same spread

168 Bad crop at page edges169 Duplicate page spreads scanned

170 Page types not marked or marked incorrectly

171 Title page not marked b/c book does not have title page

172 Scan factors not marked or noted

- 198 This would be a good display book
- 199 Approved with no problems noted

Resolution of errors found here- For items 150, 152, 155 and 156, post derive correction is possible. For errors, 153 and 154, errors must be reviewed with Library. For errors, 160, 161, 162, 166, 167, 168 a review is conducted to see if the material is acceptable for OCR'able texts. This is accomplished by using the OCR function on the word in question. If the material can't be OCR'd based on the IA software being used, then the book would be rejected For errors, (only IA internal requirements) 166, 170 and 171 a post derive correction is attempted, if unsuccessful materials must be rescanned.

Error resolution falls into three forms of correction; post-derive, rescanning or a consultation with the library. If materials can't be corrected with either of these methods, than the book is rejected.

The following errors may be attempted to be corrected by post-derive treatment: 110, 111, 112, 113, 140, 142, 144, 150, 152, 155, 156, 160, 161, 162, 166, 167, 168, 170, 171

The following errors may require rescanning: 130, 131, 132, 133, 134, 136, 137, 138

The following errors require consultation with the Library. 120, 121, 122, 123, 153, 154

### B 4- Rescanning process-

1. For materials that are to be rescanned, a request to pull those books requiring rescanning is submitted to the Library; usually once a month. Materials are pulled, scanned and the original item is removed from the Internet Archive search engine and a new URL is assigned. This new URL is sent to the LP and the DS along with the old URL for reference. A bug report could be the means to track this process.

### B5- Error Codes & Classes

Formats101Test bookmajor0 $\cdot$ 102DjVu is missing or corruptmajor0 $\cdot$ 103PDF is missing or corruptmajor0 $\cdot$ 104Flip book is missing or corruptmajor0 $\cdot$ 104Flip book is missing or corruptmajor0 $\cdot$ 105Tuncated file(s)major0 $\cdot$ 110Truncated file(s)major0 $\cdot$ 111Book deleted from scribe before upload completedmajor0 $\cdot$ 112Missing files(s)major0 $\cdot$ 113Cr2.tar file is malformedmajor0 $\cdot$ 120Book is not in public domainmajor0 $\cdot$ 121Date is 1923 or latermajor0 $\cdot$ 122Date is unclearmajor0 $\cdot$ 123Date is 1923 or latermajor0 $\cdot$ 124Missing page(s)major0 $\cdot$ 125Materiar Materiar Major0 $\cdot$ $\cdot$ 126Sork is not in public domainmajor0 $\cdot$ 121Date is 1923 or latermajor0 $\cdot$ 122Date is unclearmajor0 $\cdot$ 123Date is 1923 or latermajor0 $\cdot$ 124Missing page(s)major0 $\cdot$ 125Materiar Materiar Materiar Major0 $\cdot$ Materiar Materiar Materiar Materiar Materiar Materiar Materiar Mat	class/id	Description	type	defects	Total s
102DjVu is missing or corruptmajor0103PDF is missing or corruptmajor0104Flip book is missing or corruptmajor0104Flip book is missing or corruptmajor0105major0ininor0106rinor0iotal0107runcated file(s)major0I110Truncated file(s)major0I111Book deleted from scribe before upload completedmajor0I112Missing files(s)major0I113Cr2.tar file is malformedmajor0iotal124Date is 1923 or latermajor0iotal125Date is 1923 or latermajor0iotal126suclearmajor0iotaliotal127Date is 1923 or latermajor0iotal128Date is 1923 or latermajor0iotal129Date is 1923 or latermajor0iotal120Book is not in public domainmajor0iotal121Date is 1923 or latermajor0iotal122Date is 1923 or latermajor0iotal123Date is 1923 or latermajor0iotal124Signer anglesiotaliotaliotal125Mateis 1923 or lateriotaliotal131Blurred page(s)major0 <th>Format</th> <th>S</th> <th></th> <th></th> <th></th>	Format	S			
103       PDF is missing or corrupt       major       0         104       Flip book is missing or corrupt       major       0         104       Flip book is missing or corrupt       major       0         major:       0       major:       0         104       Flip book is missing or corrupt       major:       0         104       Flip book is missing or corrupt       major:       0         105       Truncated file(s)       major       0         110       Truncated file(s)       major       0         111       Book deleted from scribe before upload completed       major       0         112       Missing files(s)       major       0	101	Test book	major	0	
104       Flip book is missing or corrupt       major       0         major       0         minor       0         minor       0         minor       0         total	102	DjVu is missing or corrupt	major	0	
I         o         n         major         0           minor:         0           ital:	103	PDF is missing or corrupt	major	0	
minor:       0         total:       0	104	Flip book is missing or corrupt	major	0	
branewise       inter       0         construction       inter       0K         construction       major       0       inter         110       fruncated file(s)       major       0       inter         111       Book deleted from scribe before upload completed       major       0       inter         112       Missing files(s)       major       0       inter       inter         113       Cr2.tar file is malformed       major       0       inter				major:	0
Nature Seture Se				minor:	0
Uploating problems110Truncated file(s)major0111Book deleted from scribe before upload completedmajor0112Missing files(s)major0113Cr2.tar file is malformedmajor0113Cr2.tar file is malformedmajor0114Karafile is malformedmajor0115Cr2.tar file is malformedmajor0116Karafilemajor0117Book is not in public domainmajor0120Book is not in public domainmajor0121Date is 1923 or latermajor0122Date is 1923 or latermajor0123Date is 1923 or latermajor0124Mateis Mathematicmajor0125Date is 1923 or latermajor0126Status0minor:0127Date is 1923 or latermajor0128Mateis Mathematicmajor0129Date is 1923 or latermajor0130Cropped textmajor0131Blurred page(s)major0132Missing page(s)major0				total:	0
110Truncated file(s)major0111Book deleted from scribe before upload completedmajor0112Missing files(s)major0113Cr2.tar file is malformedmajor0113Cr2.tar file is malformedmajor0114KarlowMajor0115Cr2.tar file is malformedmajor0116KarlowMajor0117Book is not in public domainmajor0120Book is not in public domainmajor0121Date is 1923 or latermajor0122Date is unclearmajor0123Date is 1923 or latermajor0124Mate is 1923 or latermajor0125Date is 1923 or latermajor0126Status:OKMajor0127Date is 1923 or latermajor0128Materiar page(s)major0130Cropped textmajor0131Blurred page(s)major0132Missing page(s)major0				status:	OK
111Book deleted from scribe before upload completedmajor0112Missing files(s)major0113Cr2.tar file is malformedmajor0113Cr2.tar file is malformedmajor0114Cr2.tar file is malformedmajor0115Cr2.tar file is malformedmajor0116Ter2.tar file is malformedmajor0117Date is malformedmajor0MetadataMetadataMetajorMetajor120Book is not in public domainmajor0121Date is 1923 or latermajor0122Date is unclearmajor0123Date is 1923 or latermajor0124Mis in 923 or latermajor0125Terzer0minor:0126Torzermajor0total:137Burred page(s)major0total:138Missing page(s)major0total:	Upload	ing or piping problems			
112Missing files(s)major0113Cr2.tar file is malformedmajor0113Cr2.tar file is malformedmajor0 $major$ 0minor:0 $mior$ 0total:0 $total:$ 0total:0 $total:$ 0status:OKMetadata120Book is not in public domainmajor0121Date is 1923 or latermajor0122Date is unclearmajor0123Date is 1923 or latermajor0124Date is 1923 or latermajor0125Date is 1923 or latermajor0126Toragemajor0131Blurred page(s)major0132Missing page(s)major0	110	Truncated file(s)	major	0	
113Cr2.tar file is malformedmajor0113Cr2.tar file is malformedmajor:0major:0itotal:0itotal:0itotal:0120Book is not in public domainmajor0itotal:121Date is 1923 or latermajor0itotal:122Date is 1923 or latermajor0itotal:123Date is 1923 or latermajor0itotal:124Date is 1923 or latermajor0itotal:125Date is 1923 or latermajor0itotal:126Status:0itotal:0127Date is 1923 or latermajor0itotal:130Copped textmajor0itotal:131Blurred page(s)major0itotal:132Missing page(s)major0itotal:	111	Book deleted from scribe before upload completed	major	0	
major0 minor:0 total:0 total:0 	112	Missing files(s)	major	0	
minor:0 total:0 total:0Metad:0000Metad:Major:000120Book is not in public domainmajor:00121Date is 1923 or latermajor:00122Date is unclearmajor:00123Date is 1923 or latermajor:00124Error (1000)Major:01000125Date is 1923 or latermajor:00126Date is 1923 or latermajor:00127Date is 1923 or latermajor:00128Date is 1923 or latermajor:00130Corped textmajor:00131Blurred page(s)major:01132Missing page(s)major:01	113	Cr2.tar file is malformed	major	0	
tendstends0 status0KMetaduationmajor01120Book is not in public domainmajor01121Date is 1923 or latermajor01122Date is unclearmajor01123Date is 1923 or latermajor01124Date is 1923 or latermajor01125Date is 1923 or latermajor01126Date is 1923 or latermajor01127Date is 1923 or latermajor01130Corped textmajor01131Blured page(s)major01132Missing page(s)major01				major:	0
status: OKMetadatamajor0120Book is not in public domainmajor0121Date is 1923 or latermajor0122Date is unclearmajor0123Date is 1923 or latermajor0124Late is 1923 or latermajor0125Late is 1923 or latermajor0126Late is 1923 or latermajor0127Status: OKD10128Copel textmajor0130Gropped textmajor0131Blured page(s)major0132Missing page(s)major0				minor:	0
Metadata120Book is not in public domainmajor0121Date is 1923 or latermajor0122Date is unclearmajor0123Date is 1923 or latermajor0124Late is 1923 or latermajor0125Date is 1923 or latermajor0126Late is 1923 or latermajor0127Date is 1923 or latermajor0128Late is 1923 or latermajor0129Late is 1923 or latermajor0130Cropped textmajor0131Blurred page(s)major0132Missing page(s)major0				total:	0
120Book is not in public domainmajor0121Date is 1923 or latermajor0122Date is unclearmajor0123Date is 1923 or latermajor0124Jate is 1923 or latermajor0125Jate is 1923 or latermajor0126Jate is 1923 or latermajor0127Jate is 1923 or latermajor0128Jate is 1923 or latermajor0129Jate is 1923 or laterJate is 1923 or later0130Cropped textmajor0131Blurred page(s)major0132Missing page(s)major0				status:	OK
121Date is 1923 or latermajor0122Date is unclearmajor0123Date is 1923 or latermajor0123Date is 1923 or latermajor0124For any or any o	Metada	ita			
122Date is unclearmajor0123Date is 1923 or latermajor0123Date is 1923 or latermajor0124Imajor0interior125ImageImage0126ImageImageImage130Cropped textmajor0131Blurred page(s)major0132Missing page(s)major0	120	Book is not in public domain	major	0	
123Date is 1923 or latermajor0124major0125major0126total0127total0130Cropped textmajor0131Blurred page(s)major0132Missing page(s)major0	121	Date is 1923 or later	major	0	
major:0minor:0total:0total:0status:OKImages0130Cropped textmajor131Blurred page(s)major0132Missing page(s)major0	122	Date is unclear	major	0	
minor:0 total:0 0total:0 00ImagesOK130Cropped textmajor0131Blurred page(s)major0132Missing page(s)major0	123	Date is 1923 or later	major	0	
total:0 status:OKImages00130Cropped textmajor0131Blurred page(s)major0132Missing page(s)major0				major:	0
status: OKImages130Cropped textmajor0131Blurred page(s)major0132Missing page(s)major0				minor:	0
Images130Cropped textmajor0131Blurred page(s)major0132Missing page(s)major0				total:	0
130Cropped textmajor0131Blurred page(s)major0132Missing page(s)major0				status:	OK
131Blurred page(s)major0132Missing page(s)major0	Images				
132 Missing page(s) major 0	130	Cropped text	major	0	
	131	Blurred page(s)	major	0	
133 Front cover missing major 0	132	Missing page(s)	major	0	
	133	Front cover missing	major	0	

134	Back cover missing	major	0		
135	Book was scanned twice; this copy darkened.	minor	0		
136	Washed-out text (bad light-comp)	minor	0		
137	Evidence of scanner (fingers/shadows/etc) visible on page	minor	0		
138	Glass not centered in gutter; text is distorted or cropped	minor	0		
140	Book and metadata do not match	minor	0		
141	n/a	major	0		
142	Tissue pages marked incorrectly	major	0		
143	Anomaly in image format is under investigation	major	0		
144	Left/right pages are reversed	major	0		
		-	major:	0	
			minor:	0	
			total:	0	
			status:	OK	
Bibliog	raphic				
150	Bibliographic data missing: MetaFetch was not run in scanning center (post MF done in QA)	minor	0		
151	Bibliographic data missing: MetaFetch was run but did not merge (post MF done in QA)	minor	0		
152	Copyright evidence with reported incorrectly. Info corrected in QA.	minor	0		
153	Bibliographic record from library is truncated	minor	0		
154	Possible error in bibliographic record from library	minor	0		
155	Foreign language character encoding is incorrect	minor	0		
156	Incorrect or missing collection-library or bib-id majo	r		0	
			minor:	0	
			total:	0	
			status:	OK	
Consis	tency				
160	Light/dark pages (intermittent)	minor	0		
161	Light/dark pages (throughout)	minor	0		
162	Pages skewed	minor	0		
163	Color cards show in access formats	minor			

164	White cards show in access formats	minor	0	
165	Both white cards and color cards show in access formats	minor	0	
166	Image of cradle is visible at front or back	minor	0	
167	Different crop-box sizes in same spread	minor	0	
168	Bad crop at page edges	minor	0	
169	Duplicate page spreads scanned	minor	0	
170	Page types not marked or marked incorrectly	minor	0	
171	Title page not marked b/c book does not have title page	minor	0	
172	Scan factors not marked or noted	minor	0	
			major:	0
			minor:	0
			total:	0
			status:	OK

2. To track errors found by LP or the DS a bug tracking system could be used. Response times for error resolution will be determined based on type of error and time of response. In general, IA will attempt to resolve errors brought to its attention within 30 days of an error being identified.

### C. Meta Manager, the post scanning reporting tool

This is the reporting tool that the Library may use to search and review books that have been scanned, uploaded, QA'd and then curated. The curation stage is the last stage in the IA process where the books are made viewable to the Library. This may happen on a non-scheduled basis but is typically done several times a month.

Velco	me t	o the Internet .	Archive's Metadata Manager. Thi	s is a view of selected metadata for s	elected items in the	archive. Please ref	fer to the <u>help</u> page	for more information	633	
lesult	s (1-	25) of 637 [ p	rev   next ] - limit to [ 25, 50, 10	] - show all   un-filter   link to this at	arry   other stats   a	la report				
here	1: BM	_identifier=*lo	nd   imagecount: 94,809   size: 2	37,631,686 KB   redrows: 0						
mer	de n	selections C	A task update export ftpl	न						
		Contraction Co								
ort	e '	date ils	identifier	title	mediatype h	collection the	imagecount	sponsor Mr	uploader <b>h</b> i	posscopystatus
lter	e [	3	flond			1	11			
	. 1	1699	femaleslegacycon02testiond	The Female's Legacy. Containing d	texts	londtest	116	MSN	Nathan@archive.org	NOT IN COPYRIG
		1017	ottclubofscotlan02testiond	The P-tt Club of Scotland, A poem	texts	londtest	60	MSN		NOT IN COPYRIG
		1006-08	verseshymnspaems02testiond	Verses, hymns and poems, etc.	texts	londtest	100	MSN		NOT IN COPYRIG
		1843 12*	selectfables02testiond	Select Fables	texts	londtest	244	MSN		NOT IN COPYRIG
	•		fourhundred00nateland		texts	americana	20	Internet Archive		
		1017	pttclubofscotlan00pittlond	The P-tt Club of Scotland, A poem	texts	londtest	66	MSN	Nathan@archive.org	NOT_IN_COPYRIG
		1806-08	verseshymnspoems00parsland	Verses, hymns and poems, etc	texts	londtest	170	MSN	Nathan@archive.org	NOT IN COPYRIG
		1699		The Female's Legacy. Containing d	texts	londtest	116	MSN		NOT_IN_COPYRIG
	•	1843 12*	selectfables00fabliond	Select Fables	texts	londtest	244	MSN		NOT_IN_COPYRIG
5		1799		The pleasures of hope; with other	texts	londtest		MSN		NOT_IN_COPYRIG
		1778	poetcaltriflesb00triflond	Poetical Trifles. By *** **** ***	texts	londtest		MSN		NOT_IN_COPYRIG
		[1796]	gleaningsfromwor00sterlond gulielmussusann00gayslond	Gleanings from the works of Laure Gulielmus Susannæ valedicens, [A	texts texts	Iondtest	24	MSN MSN		NOT_IN_COPYRIG NOT_IN_COPYRIG
		1/31	bridalofislesmas00kniglond	The Bridal of the Isles: a mask f	texts	londtest	98	MSN		NOT_IN_COPYRIG
	21	-	comedy and spectre00n ateland	The bridge of the tales, a mask [	texts	americana	64	Internet Archive	nated anights incom	HOT_IN_COFINIO
		182-7		The provoked husband : a comedy,	, texts	londtest	88	Internet Archive		NOT_IN_COPYRIG
1	- 1	-	citizenscomplain00mgcilond	The Citizens Complaint for want o	texts	londtest	32	MSN		NOT IN COPYRIG
			grave 00blailond	The Grave	texts	londtest	20	MSN		NOT IN COPYRIG
1		3		[The Battle of Hexham With re	texts	londtest	50	MSN		NOT_IN_COPYRIG
1	•	)			texts	londtest	110	MSN		NOT_IN_COPYRIG
2	e [	3	anapologyforbeli00shaklond	An Apology for the believers in t	texts	londtest	656	MSN	scanner-stefan@archive.org	
	•		thecastleafindol00thomlond	[The castle of indolence, 1748. I	texts	londtest	66	MSN		NOT_IN_COPYRIG
		1	theouriosity orge00 curilond	[The Curiosity: or, the Gentleman	texts	londtest	218	MSN		NOT_IN_COPYRIG
	•	-	shakespearesgeni00jacklond	Shakespeare's Genius justified: b	texts	londtest	502	MSN	scanner-stefan@archive.org	
1	•		adoptedchildmusi29birclond	[The Adopted Child, a musical dra	texts	londtest	40	MSN	natetrain@msn.com	NOT_IN_COPYRIGH

Fields seen by LP and DS in the Meta-Manager view will also be inspected, plus several internal fields. These fields will include:

- identifier
- title
- creator
- collection
- image count
- contributor
- sponsor
- sponsor date
- scandate
- curatenote
- curate date

### D. Library card, required to view the Meta Manager

An IA library card and an email are required to view the metamanager (see steps listed below). Here is the process to access the meta data page.

1 Go to <u>www.archive.org</u>

- 2. Go to Patron info
- 3. Click on "get a virtual library card"

4. Have Jae Jae@archive.org create the sponsor view and attach the library card info to that view

5. Books may then be viewed that have been curated

# **Changes to these Processes**

Proposed process changes that would impact LP or DS will be communicated for review and discussion prior to being implemented.

### **Contact List- For IA Scanning Center**

**Contacts-IA-** Note some of these will change based on specific IA scanning center. Contact Robert Miller as primary point of contact for initial program review.

Name	Role	Phone	Email	Fax
Jae Mauthe	Meta Data	415 810	jae@archive.org	
	setup	5972		
See	Pick List and			
Digitization	shipment			
Plan				
See	Shipment			
Digitization				
Plan				
Robert Miller	IT	415 640	Robert@archive.org	
		1092		
See	Scanning			
Digitization	center			
Plan	manager			
Robert	Project	415 640	robert@archive.org	
Miller	manager	1092		
Marcus	Metamanager	415 561	marcus@archive.org	
		6767		
Marcus	Quality	415 561	marcus@archive.org	
Lucero		6767		
Robert Miller	Download	415 640	robert@archive.org	
		1092		
Marcus	Metadata	415 561	marcus@archive.org	
Lucero		6767		
Robert Miller	Eng questions	415 640	robert@archive.org	
		1092		

#### Addendum- Ramping up a Scanning Center

Each of the segments below is to confirm process, performance and expectations as a scanning center is ramped up. Note: This primarily pertains to new scanning centers versus new collections.

<u>IA Engineering pilot</u>- 5 books scanned by supervisor. Confirm pick list, packing list, z39.50, MARC record, IA deriving/processing/posting with attribution. URLs are QA'd by Jae. URLs are then sent to LP and DS for review.

<u>IA Production pilot</u>- 50 books scanned by scanner (5 books from each Scribe). Confirm shipping method to IA, material handling, pick list, packing list, z39.50, MARC record, deriving/processing/posting with attribution, return shipping procedure, metamanager and OAI. URL's are QA'd by supervisor. URLs are sent to LP and DS for review.


IA Production- establish agreement on quantity and expected turnaround.

# Addendum-Examples of rejected books. Books in question maybe tested for scannability


Code	Definition
BI	Fragile or no binding (includes items in clam shells or phase boxes)
CAT	Cataloging error
DAM	Damaged
DAT	still in copyright
FO	Foldouts
LG	too large
MAR	margins too tight
MIS	Missing pages
MUL	multiple titles bound together
NA	not available
lan	Outside language parameters
LIST	Picklist error
LINK	unsuccessful link to metadata
NOS	not on shelf – missing/lost
OUT	not on shelf – checked out
PAG	Pagination problems: section(s) bound out of order or upside down
PAP	Brittle paper, tissue paper
SKW	Skewed text – to point of being unreadable
SM	too small
UNC	Uncut pages (more than 5)
FOR	non-book format

VEL	Vellum
WD	Withdrawn
SPH	requires special handling
DUP	exact duplicate of another on list


# Brittle books- BI, DAM, MIS, PAG, UNC, SPH




Brittle book- BI, DAM, SPH





Brittle book- BI, DAM, SPH




Fold out-FO












Fold out- FO






Glued pages- DAM, MIS, PA, PAG, SPH- replace photo with a new shot not using paperclips; paperclips were for photographic purposes only




Glued pages- DAM, MIS, PA, PAG, SPH




Glued pages- DAM, MIS, PA, PAG, SPH- replace photo with a new shot not using paperclips; paperclips were for photographic purposes only

NormalityNorma	XXYY       Tar Taxterstarts Autorstarts. Line       10         XXYY       Tar Taxterstarts. Line       10         XXYY       Orra and town rus face       10         XXYY       Tar Taxterstarts. Line       10         XXYY       Tar Taxterstarts. Line       10         XXYY       Tar Taxterstarts. Line       10         XXYY       Tax Taxterstarts. Line       10         XXYY <th></th>	
---	---	--


Tight Binding- MAR, PA, PAG, SPH




Tight Binding- MAR, MIS, PA, PAG, SPH




Tight Binding- MAR, MIS, PA, PAG, SPH- replace picture without paperclips (which are for photographics purposes only)




Size too big- LG, SPH



Size too big-LG, SPH



Book to thick- LGH, SPH



Book too thick-LGH, SPH

